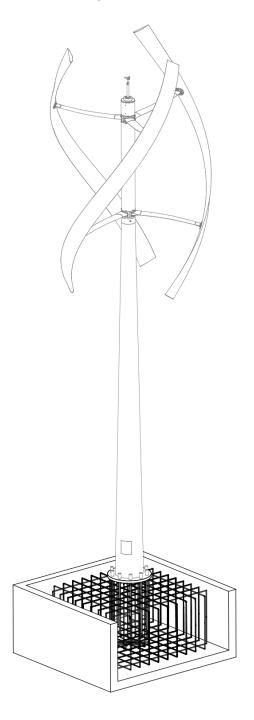
## **PLINTH TYPES - SAMPLES**



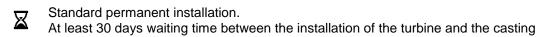
## **STANDARD PLINTH**

Permanent concrete plinth with metallic cage.





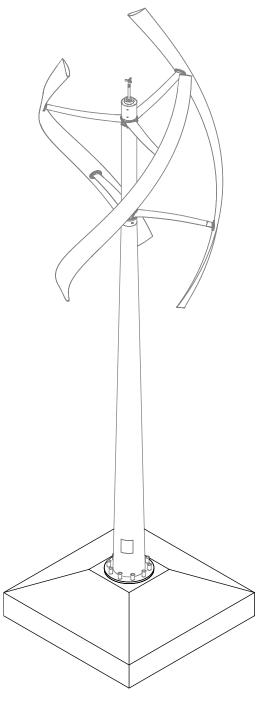
Approximate dimensions (they will depend on the project): 3m x 3m x 1m



The project, related to local regulations and to the ground characteristic, can be realized, according to the purchaser's choiche, by **ENESSERE** or by an other nominated body/designer.

## **MOVABLE PLINTH**

Temporary reinforced concrete plinth.





Approximate dimensions (they will depend on the project):  $2,5m \times 2,5m \times 0,85m$ 



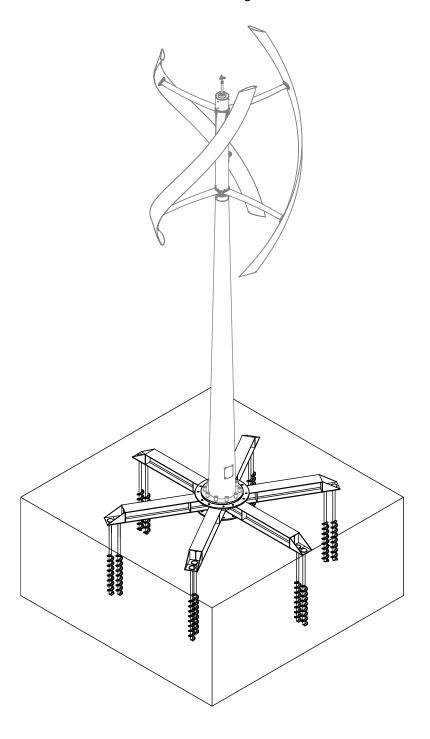
Movable installation.



The project, related to local regulations and to the ground characteristic, can be realized, according to the purchaser's choiche, by **ENESSERE** or by an other nominated body/designer.

## **REMOVABLE PLINTH**

Removable plinth with metal base anchored to the ground with 1 meter screws.





Approximate dimensions (they will depend on the project): 4m x 4m



Removable installation.



The project, related to local regulations and to the ground characteristic, can be realized, according to the purchaser's choiche, by **ENESSERE** or by an other nominated body/designer.

www.enessere.com

ENESSERE Clean Energy Company